Soave

Technical Description

thick stitch: Available upon request **structure:** Hardwood frame for extra strength seat/back suspension: Reinforced elastic webbing seat cushions: High density ecologic open-cell polyurethane foam and memory foam covered with a layer of dacron wadding back cushions: High density ecologic open-cell polyurethane foam covered with a layer of dacron wadding removability: Only backrest cushions cushions. Seat cushions are not removable foot option 1: Stainless steel finish foot option 2: Stainless steel black finish

Foot Finishing Option



Foot Option 1: Stainless steel Finish



Foot Option 2: Stainless steel Black Finish

Thin stitch standard

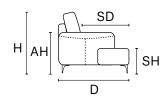


Thick stitch option

LEATHER COLOR SHADE DIFFERENCES: The model upholstered with some Natural leather such as Maya, Moss, Carees and Sensation, could present in some area differences in color tones of about 5%. Such differences are not to be considered defect but an expression of the natural characteristic of the cowhide. The company reserves the right without prior notice to make technical sheets changes and/or materials for quality product improvement. Leather sofas are a handmade product and according to the leather covering selected there could be a measurement tollerance of about 2 inches (cm 5) on each sku. REV. 002 DEL 28/10/2020 | Pag. 2 of 2

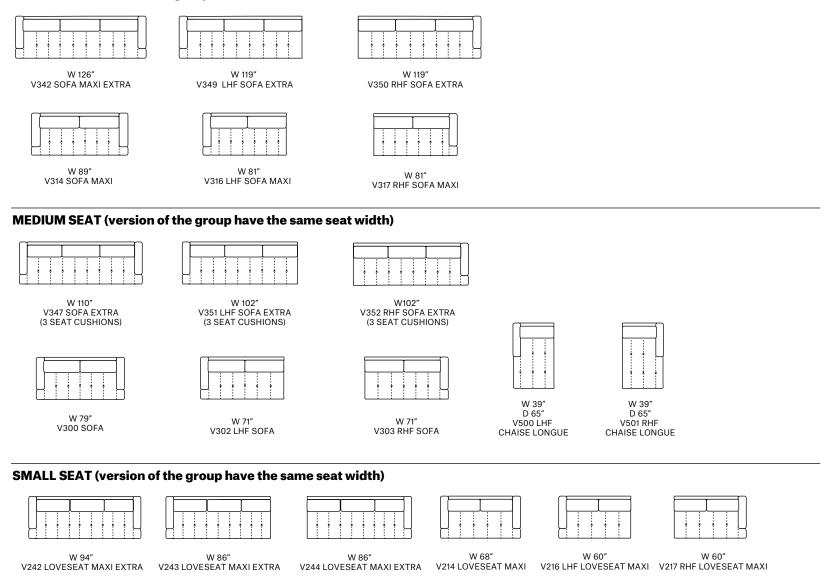






D 39" H 32" AH 23" SH 18" SD 24"

MAXI SEAT (version of the group have the same seat width)



JOLLY (can be combined with all the version group)

W 31" V103 ARMLESS CHAIR



W 41" V100 ARMCHAIR



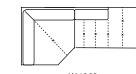
V400 CORNER



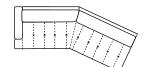




W 100" D 44" V406 LHF CORNER CHAIR MERIDIAN



W 100" D 44" V407 RHF CORNER CHAIR MERIDIAN



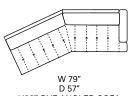








W 56" V113 RHF CHAIR MERIDIAN





W 56" V112 LHF CHAIR MERIDIAN

