## Glamour

#### **Technical Description**

special stitch "D": Available as option

thick stitch: Not available

**structure:** Hardwood frame with metal insert for extra strenght

seat/back suspension: Reinforced elastic webbing

seat/back cushions: High density ecologic open-cell polyurethane foam covered with a layer of dacron wadding

removability: Arm, back and seat cushions

mechanism: N.A.

foot option # 1: Stainless Steel Finishfoot option # 2: Stainless Steel Bronze Finishfoot option # 3: Stainless Steel Champagne Finish

#### **Foot Finishing Option**



Foot Option 1: Stainless Steel Finish



Foot Option 2: Stainless Steel Bronze Finish



Foot Option 3: Stainless Steel Champagne Finish

#### Thin stitch standard



**Decor Stitch** 



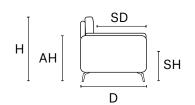
**Decor Stitch:** Tipe "D"

LEATHER COLOR SHADE DIFFERENCES: The model upholstered with some Natural leather such as Maya, Moss, Carees and Sensation, could present in some area differences in color tones of about 5%. Such differences are not to be considered defect but an expression of the natural characteristic of the cowhide. The company reserves the right without prior notice to make technical sheets changes and/or materials for quality product improvement. Leather sofas are a handmade product and according to the leather covering selected there could be a measurement tollerance of about 2 inches (cm 5) on each sku.

REV. 002 DEL 28/10/2020 | Pag. 2 of 2



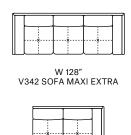




### Glamour

#### D 38" H 35" AH 26" SH 19" SD 23"

#### MAXI SEAT (version of the group have the same seat width)



W 81" V317 RHF SOFA MAXI



W 45" D 69" SD 51" V502 LHF CHAISE LONGUE MAXI



W 118" V349 LHF SOFA MAXI EXTRA



W 72" V315 SOFA MAXI ARMLESS



W 45" D 69" SD 51" V503 RHF CHAISE LONGUE MAXI



W 118" V350 RHF SOFA MAXI EXTRA



W 45" V116 LHF ARMCHAIR MAXI



W 56" D 46" V165 ARMLESS CHAIR MAXI CURVED



W 91" V314 SOFA MAXI



W 36" V131 ARMLESS CHAIR MAXI

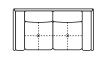


W 81" V316 LHF SOFA MAXI



W 45" V117 RHF ARMCHAIR MAXI

### MEDIUM SEAT (version of the group have the same seat width)



W 83" V300 SOFA



W 73" V302 LHF SOFA



W 64" V301 SOFA ARMLESS



W 73" V303 RHF SOFA



W 41" D 69" V500 LHF CHAISE LONGUE



W 41" D 69" V501 RHF CHAISE LONGUE

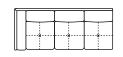


W 32" V103 ARMLESS CHAIR

#### SMALL SEAT (version of the group have the same seat width)



W 103" V242 LOVESEAT MAXI EXTRA



W 93" V243 LHF LOVESEAT MAXI EXTRA



W 93" V244 RHF LOVESEAT MAXI EXTRA



W 75" V214 LOVESEAT MAXI



W 65 V216 LHF LOVESEAT MAXI



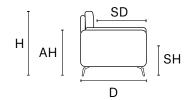
W 65 V217 RHF LOVESEAT MAXI



W 37" V136 LHF ARMCHAIR MINI



W 37" V137 RHF ARMCHAIR MINI



# Glamour

#### D 38" H 35" AH 26" SH 19" SD 23"

X SMALL (can be combined with all the version group)







W 57" V202 LHF LOVESEAT



W 57" V203 RHF LOVESEAT



W 35" V101 LHF ARMCHAIR



W 35" V102 RHF ARMCHAIR

JOLLY (can be combined with all the version group)



W 48" D 48" V400 CORNER



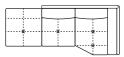
V100 ARMCHAIR



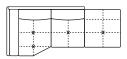
D 48"
V112 LHF ARMCHAIR MERIDIAN



W 54" D 48" V113 RHF ARMCHAIR MERIDIAN



D 48" V406 LHF CORNER CHAIR MERIDIAN



W 105' D 48" V407 RHF CORNER CHAIR MERIDIAN



W 35" D 35" V611 OTTOMAN

LEATHER COLOR SHADE DIFFERENCES: The model upholstered with some Natural leather such as Maya, Moss, Carees and Sensation, could present in some area differences in color tones of about 5%. Such differences are not to be considered defect but an expression of the natural characteristic of the cowhide. The company reserves the right without prior notice to make technical sheets changes and/or materials for quality product improvement. Leather sofas are a handmade product and according to the leather covering selected there could be a measurement tollerance of about 2 inches (cm 5) on each sku. REV. 002 DEL 28/10/2020 | Pag. 2 of 2

